

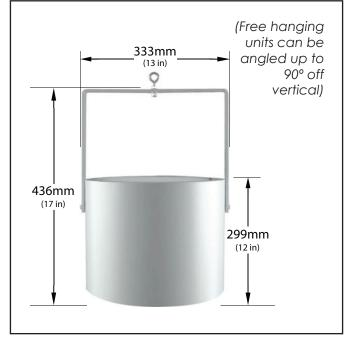
# Airius PureAir Model 10 Short Product Information Sheet

10S-PADS-230V





## DIMENSIONS



## PUREAIR DESIGNER SERIES RANGE - MODEL 10 Short

## DESCRIPTION

- Air purification and odour control destratification and airflow circulation fan.
- Features integrated Photohydroionization (PHI) Cell.
- Creates aggressive advanced oxidation atmosphere.
- Floods spaces with airborne hydroperoxides, superoxide and hydroxide ions.
- Broad spectrum HE/UV light targeted on a quad metallic target producing hydroperoxides.

#### FEATURES

- Kills surface Germs, Bacteria & Viruses by 99%+.
- Kills airborne Germs, Bacteria & Viruses by 97%+.
- Reduces Odours by 99%+.
- Reduces VOCs, gases & Vapours by 80%+.
- Balances internal building temperatures.
- Saves 20% 50% on heating & cooling costs.

## CELL PERFORMANCE

• 25,000 hours (3 yrs) estimated life of continuous runtime.

# PROPERTIES

UNIT SIZE	Weight:	<b>Standard</b> 5.4 kgs (12 lbs)
L,	Height to Rim:	299 mm (12 in)
S	Total Height:	436 mm (17 in)
$\searrow$	Diameter:	333 mm (13 in)
L		
R		230V
MOTOR	Watts* @ 50 htz:	12
NO N	RPM* @ 50 htz:	980
5	CFM* @ 50 htz (m3/hr):	318 (540)
	AMPS* @ 50 htz:	0.06
	*Motor data provided by	motor manufacturer and is subject to change at anytime
BULB	Length:	5" Cell
BL	Wattage:	+9W

AIRFLOW		
Ceiling Height:	2.5m - 4m (8 - 13 ft)	
Nozzle Height:	2m - 3.5m (6.5 - 11 ft)	
Diameter:	8m - 10m (26 - 33 ft)	
Floor area:	48m² - 72m² (516 - 775 ft²)	
	PURIFICATION	
5" PHI Cell:	271m³ (9570 ft³)	
	*Coverages can vary dependent upon environment and load.	

## MOTOR

- Single phase, shaded pole, single speed (variable with optional speed control), axial motor.
- Sealed bearings, no lubrication required.

#### **INGRESS PROTECTION**

• IP55 Rated.





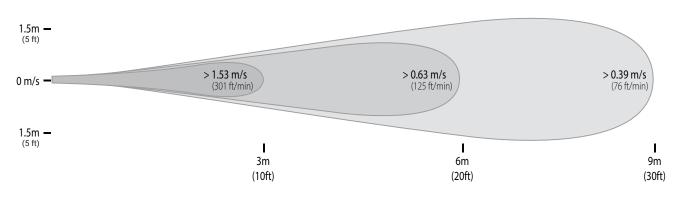
## Airius PureAir Model 10 Short Product Information Sheet

10S-PADS-230V





# PROPERTIES



#### HOUSING & COMPONENTS

- Aluminium, powder coated cylindrical housing
- Internal PC/ABS resin fixed blade stator
- 5VA flame resistance rating.
- 1.8m (6') steel safety leash cable (fastened to housing).
- Hydrated catalytic matrix cell (Quad-Metallic).
- UV bulb encased in a protective poly tube & entire assembly is encased in a protective metal cell.

#### **OPERATING TEMPERATURES**

- Operating Temp =  $-20^{\circ}$ C ( $-4^{\circ}$ F) to  $70^{\circ}$ C ( $158^{\circ}$ F)
- Thermal shut off =  $110^{\circ}C$  (230°F)
- Reset = 90°C (195°F)

#### NOISE LEVEL

• 3 Metres = 0 - 21 dB(A)

#### COLOUR

- Cool gray 2C Off white as standard
- Can be tailor painted to your colour specifications.

#### **ACCESSORIES & OPTIONS**

• Speed Controls - On/off speed controls allow for variable output from Airius unit. 1 AMP and 5 AMP controls available.

#### OPERATION

 Designed to operate 24 hours-a-day, 7 days-a-week to protect against airborne mould, bacteria, viruses, odours and VOCs and save heating & cooling costs.

#### MAINTENANCE

- No maintenance required.
- If the Photohydroionization Cell fails, contact manufacturer.

#### WARRANTY

- 5 years parts and workmanship from shipping date on fan unit.
- 2 years parts and workmanship from shipping date on Photohydroionization Cell.
- 120 day money back guarantee UK only (T's & C's apply).

#### SAFETY PRECAUTIONS

• UV bulb is encased in a protective poly tube to prevent any glass or mercury breakage/leakage.



# Airius PureAir Model 10 Short Product Information Sheet

10S-PADS-230V

Page 3 of 3



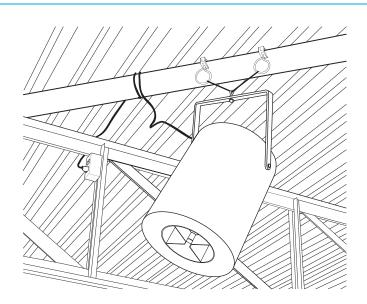
# PLACEMENT

#### PREPARATION

- Install electrical circuit(s) and outlet(s) in accordance with national and local electric codes
- Outlets should generally be mounted vertically unless a "twist/locking" type is being used
- Wall switch may be installed in circuit to disable power and prevent electrical hazards when servicing
- Confirm electrical continuity of Airius unit on the ground before permanently mounting in the ceiling

#### INSTALLATION

- Hang vertically as high in the ceiling as possible Typically 300mm (12") - 450mm (18") from the roof deck to intake
- The Airius unit performs best when air column from the nozzle is unimpeded to the floor
- Use professionally installed hardware, capable of supporting a minimum of five times the weight
- Hardware to hang the unit includes but is not restricted to: Hooks, chains, cables, carabiners, bridle rings, beam clamps and bolts
- Density of the placement is directly related to the effectiveness, performance and savings
- Mount out of reach from people and animals
- Floor plans, mezzanines, office locations, machinery, people placement, plumbing, lighting, duct work, electrical systems, natural light/air systems, cranes, doors, windows, ventilation and fire suppression systems are all factors in properly locating the Airius system within the ceiling



## OPERATION

- Designed to operate 24 hours-a-day, 7 days-aweek to maintain thermal equalization/humidity equalization
- Use optional speed control to fine tune RPM if needed

#### MAINTENANCE

- Frequency of cleaning will vary by application and environment
- You may clean the plastic housing with a damp warm cloth, using mild household detergents
- Do not use petroleum products, thinners or solvents to clean any part of the Airius unit
- If the Airius unit fails, contact manufacturer





Airius LLC, © 2011. All Rights Reserved.